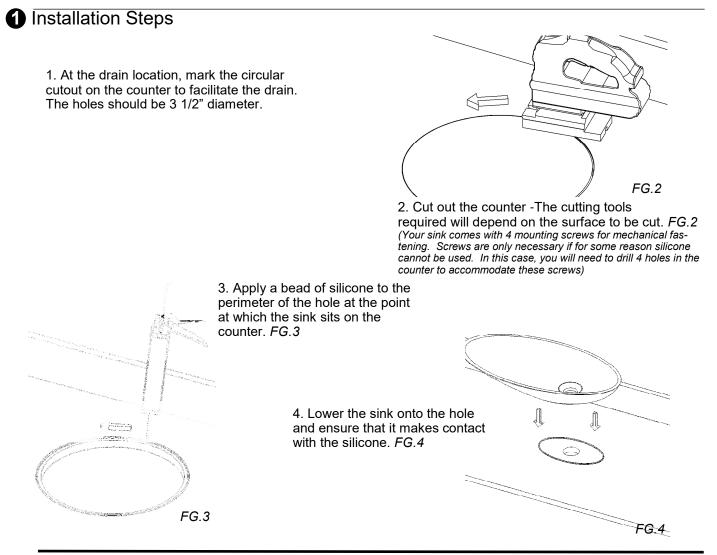


Not Drawn to Scale



877-757-8930

www.icobath.com

# **Specifications & Drawings**



Model #	Description	Finish	Weight (lb)	Height from Countertop	WxD (mm)	WxD (Inches)
B8711	Cavalli Vessel Sink	Gloss White	13	6 <sup>3</sup> / <sub>4</sub> "	564 x 323	22 <sup>1</sup> / <sub>4</sub> " x 12 <sup>3</sup> / <sub>4</sub> "
B8712	Cavalli Vessel Sink	Gloss White/ Matte Black	13	6 <sup>3</sup> / <sub>4</sub> "	564 x 323	22 <sup>1</sup> / <sub>4</sub> " x 12 <sup>3</sup> / <sub>4</sub> "
B8713	Cavalli Vessel Sink	Gloss White/ Gloss Black	13	6 <sup>3</sup> / <sub>4</sub> "	564 x 323	22 <sup>1</sup> / <sub>4</sub> " x 12 <sup>3</sup> / <sub>4</sub> "

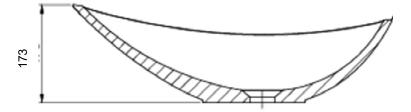
## Warranty: 5 Years

**Care & Maintenance:** Simple inexpensive household ingredients such as vim cleaner, vinegar, or water with lemon can be used to clean your cast marble basin. Surfaces may be cleaned with standard nonabrasive cleaning agents.

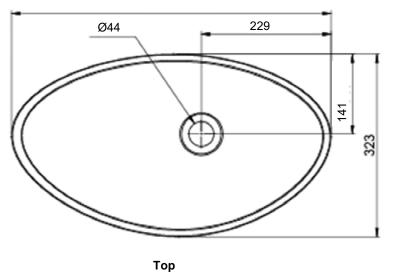
Material specifications: A natural composite of cast marble containing 70% natural aggregate dolomite rock, polyester resins and gel coat.

Overflow: Not Included

## Front Counter Section







#### **Checkpoint 1:**

When positioning the sink in the counter, ensure there is room for the faucet and escutcheon between the sink & the face of the backsplash.

## **Checkpoint 2:**

If you need to cleanup silicone from the edge of the sink, do not use acetone, paint thinner or similar products. Putting blue tape on the counter & around the sink whilst embedding the sink into the silicone helps to keep silicone off the sink.



All Dimensions are in mm